# OUTPATIENT REHABILITATION SERVICES LOCATIONS

St. Joseph Outpatient Center 1617 South J Street Tacoma, WA 98405

253.426.4400

## DRIVING DIRECTIONS:

Traveling either north or south on I-5, take SR-16 Exit 132 West, Gig Harbor/Bremerton. Exit immediately



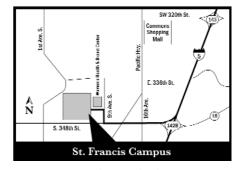
onto Sprague Avenue. Turn right (east) on 19th Street. Go just over half a mile to South J Street. Turn left (north) on J Street. The Outpatient Center is just north of the hospital's main entrance. Free valet parking is available on J Street at the main entrance to the hospital. Free self-park lots are located underground beneath the Outpatient Center.

St. Francis Outpatient Center Rehabilitation Services 34515 Ninth Avenue South Federal Way, WA 98003

253.944.7970

# DRIVING DIRECTIONS:

Traveling either north or south on I-5, take Exit 142-B Federal Way. Drive west to 9th Avenue South. Turn right



and go two blocks. St. Francis Hospital is on the left.

#### PORT CLINIC

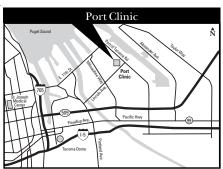
(located on the corner of Lincoln Avenue and Port of Tacoma Road) 1930 Port of Tacoma Road

Tacoma, WA 98421

253.383.8704

## DRIVING DIRECTIONS:

From southbound I-5 take exit 136 to Port of Tacoma Road. The clinic is on the corner of Lincoln and Port

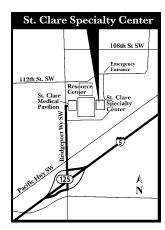


of Tacoma Road. From northbound I-5 take exit 136B. This will merge into Port of Tacoma Road. The clinic is on the corner of Lincoln and Port of Tacoma Road.

St. Clare Specialty Center 11307 Bridgeport Way SW Lakewood, WA 98499 253.985.6150

#### **DRIVING DIRECTIONS:**

Going north or south on I-5, take Exit #125/BRIDGEPORT WAY. Go north on BRIDGE-PORT WAY and follow signs to St. Clare Hospital. The hospital is located on the right about 0.5 miles down the road. If you are



using services in the hospital or the medical pavilion, turn right at the campus entrance off BRIDGEPORT WAY. Turn right onto 112th. Go 0.1 miles and turn right at the St. Clare Hospital Emergency Entrance. Follow the signs to the St. Clare Specialty Center. Please note: The road that circles around the campus, and provides access to all buildings pictured on this map, connects either entrance

Franciscan Physical Therapy at Gig Harbor 6401 Kimball Dr. Suite 203 Gig Harbor, WA 98335

253.858.4166

#### **DRIVING DIRECTIONS:**

Traveling either north or south on I-5, take the WA-16 West/South 38th Street exit, number 132, toward Gig Harbor/ Bremerton. Continue on Highway 16 across the Narrows Bridge to



the Gig Harbor City Center exit (Pioneer Way). At the top of the exit, turn right onto Pioneer Way, then take the first right onto Kimball Drive NW and drive approximately one-half mile. The clinic is on the left side of the street in the Gig Harbor Medical Pavilion.

### UNIVERSITY PLACE MEDICAL CLINIC

7210 40th Street West University Place, WA Opening April 2006

### DRIVING DIRECTIONS:

From I-5 take exit 130 (56th Street exit) and go west. 56th Street becomes Cirque Drive West. Turn right on Bridgeport Way West and go to 40th Street



West. Turn right on 40th street West. The clinic is on the right.

From SR 16 take the Jackson Street exit and go south. Jackson becomes Bridgeport Way. Turn left on 40th Street West. The clinic is on the right.